1. PRODUCT NAME

Clopidogrel, film-coated tablets 75 mg

2. QUALITATIVE AND QUANTITATIVE COMPOSITION

Each film coated tablet contains clopidogrel besilate equivalent to 75 mg of clopidogrel.

Clopidogrel film-coated tablets contain lactose.

For full list of excipients see section 6.1

3. PHARMACEUTICAL FORM

Clopidogrel is presented as pink, round, biconvex, film coated tablets, containing 75mg of clopidogrel (as clopidogrel besilate).

4. CLINICAL PARTICULARS

4.1 Therapeutic indications

Prevention of vascular ischaemia associated with secondary atherothrombotic events (MI, stroke and vascular death) in patients with a history of symptomatic atherosclerotic disease.

Acute coronary syndrome

Clopidogrel is indicated in combination with aspirin for patients with:

- Unstable angina or non-ST elevation MI. Clopidogrel is indicated for early and long-term reduction of atherothrombotic events (myocardial infarction, stroke, vascular death and refractory ischaemia) whether or not patients undergo cardiac revascularisation (surgical or PCI, with or without stent).
- ST-segment elevation acute myocardial infarction. In this population, clopidogrel has been shown to reduce the rate of death from any cause and the rate of a combined endpoint of death, re-infarction or stroke.

4.2 Dose and method of administration

Clopidogrel should be taken once a day with or without food.

Adults

Generally, clopidogrel should be given as a single daily dose of 75 mg.

In patients with acute coronary syndrome:

• unstable angina or non-ST elevation myocardial infarction – clopidogrel treatment should be initiated with a single 300 mg loading dose and then continued long-term at 75 mg once a day (with aspirin 75 mg-325 mg daily).

• ST elevation acute myocardial infarction – clopidogrel treatment should be given as a single daily dose of 75 mg initiated with or without a 300 mg loading dose in combination with aspirin and with or without thrombolytics.

No dosage adjustment is necessary for either elderly patients or patients with renal impairment (see section 5.2).

Pharmacogenetics

CYP2C19 poor metaboliser status is associated with diminished antiplatelet response to clopidogrel. Although a higher dose regimen in poor metabolisers increases antiplatelet response (see sections 5.1 and 5.2), an appropriate dose regimen for this patient population has not been established in clinical outcome trials. Consider alternative treatment or treatment strategies in patients identified as CYP2C19 poor metabolisers.

Children and adolescents

Safety and efficacy in subjects below the age of 18 have not been established.

4.3 Contraindications

- Hypersensitivity to clopidogrel or any of the excipients, see section 6.1.
- Severe liver impairment
- Active pathological bleeding such as peptic ulcer and intracranial haemorrhage
- Breast-feeding, see section 4.6.

4.4 Special warnings and precautions for use

General

As with the other anti-platelet agents, clopidogrel prolongs bleeding time and should be used with caution in patients who may be at risk of increased bleeding from trauma, surgery or other pathological conditions, and in patients receiving treatment with acetylsalicylic acid, heparin, glycoprotein IIb/IIIa inhibitors, non-steroidal anti-inflammatory drugs (NSAIDs), or selective serotonin reuptake inhibitors (SSRIs) as follows:

- If a patient is to undergo elective surgery and an anti-platelet effect is not desired, clopidogrel should be discontinued at least 5 days prior to surgery.
- If the patient is at high risk of ophthalmic bleeding due to intraocular lesions, clopidogrel should be used with extra caution.
- Although clopidogrel has shown a lower incidence of gastrointestinal bleeding compared to aspirin in a large controlled clinical trial (CAPRIE), Clopidogrel prolongs bleeding time and should be used with caution in patients who have lesions with a propensity to bleed (particularly gastrointestinal and intraocular). Drugs that might induce such lesions (such as aspirin and Non-Steroidal Anti-Inflammatory Drugs) should be used with caution in patients taking clopidogrel (see section 4.5)
- Patients should be told that it may take longer than usual for bleeding to stop when they take clopidogrel (alone or in combination with aspirin), and that they should report any unusual bleeding (site or duration) to their physician. Patients should inform physicians and

CLOPIDOGREL

dentists that they are taking clopidogrel before any surgery is scheduled and before any new drug is taken.

• In patients with recent transient ischaemic attack or stroke who are at high risk of recurrent ischaemic events, the combination of aspirin and clopidogrel has been shown to increase major bleeding. Therefore, such addition should be undertaken with caution outside of clinical situations where the combination has proven to be beneficial.

Experience with clopidogrel is limited in patients with severe renal impairment. Therefore, clopidogrel should be used with caution in this population.

Experience is limited in patients with moderate hepatic disease who may have bleeding diatheses. Clopidogrel should therefore be used with caution in this population.

In the CAPRIE study, it was not mandatory to discontinue study medication in the case of an acute outcome event (acute myocardial infarction, ischaemic stroke or lower extremity amputation) and the patients had a favourable outcome as compared to the aspirin group.

In view of the lack of data, clopidogrel cannot be recommended in acute ischaemic stroke (less than 7 days).

Patients with rare hereditary problems of galactose intolerance, the Lapp lactase deficiency or glucose-galactose malabsorption should not take this medicine.

Coronary artery bypass surgery

When coronary artery bypass surgery is to be performed, clopidogrel should be suspended at least 5 days before surgery to reduce the risk of bleeding (see section 4.8).

Pharmacogenetics

Clopidogrel is a prodrug. Inhibition of platelet aggregation by clopidogrel is mainly due to an active metabolite. The metabolism of clopidogrel to its active metabolite can be impaired by genetic variations in CYP2C19 and by concomitant medications that interfere with CYP2C19. Genetic variants of other CYP450 enzymes may also affect the formation of clopidogrel's active metabolite.

In patients who are CYP2C19 poor metabolisers clopidogrel at recommended doses forms less of the active metabolite of clopidogrel and has a smaller effect on platelet function. Poor metabolisers with acute coronary syndrome or undergoing percutaneous coronary intervention treated with clopidogrel at recommended doses may exhibit higher cardiovascular event rates than do patients with normal CYP2C19 function (see sections 5.1 and 5.2).

Tests are available to identify a patient's CYP2C19 genotype; these tests can be used as an aid in determining therapeutic strategy. Although a higher dose regimen in poor metabolisers increases antiplatelet response (see sections 5.1 and 5.2) an appropriate dose regimen for this patient population has not been established in clinical outcome trials. Consider alternative treatment or treatment strategies in patients identified as CYP2C19 poor metabolisers (see section 4.2)

CYP2C8 Substrates

Caution is required in patients treated concomitantly with clopidogrel and CYP2C8 substrate medicines.

Haematological

Thrombotic thrombocytopenic purpura (TTP) has been reported very rarely following the use of clopidogrel, sometimes after a short exposure. It is characterised by thrombocytopenia and microangiopathic haemolytic anaemia associated with neurological findings, renal dysfunction or fever. TTP is a potentially fatal condition requiring prompt treatment, including plasmapheresis (plasma exchange).

Thrombocytopenia, neutropenia, aplastic anaemia and pancytopenia have also been reported very rarely in patients taking clopidogrel (see section 4.8)

Due to the risk of bleeding and haematological undesirable effects, blood cell count determination and/or other appropriate testing should be promptly considered whenever clinical symptoms suggestive of bleeding arise during the course of treatment. Because of the increased risk of bleeding, the concomitant administration of warfarin with clopidogrel is not recommended.

As with other antiplatelet agents, clopidogrel should be used with caution in patients who may be at risk of increased bleeding from trauma, surgery or other pathological conditions and in patients receiving treatment with aspirin, non-steroidal anti-inflammatory drugs, heparin, glycoprotein IIb/IIIa inhibitors or thrombolytics. Patients should be followed carefully for any signs of bleeding including occult bleeding, especially during the first weeks of treatment and/or after invasive cardiac procedures or surgery.

Acquired haemophilia

Acquired haemophilia has been reported following use of clopidogrel. In cases of confirmed isolated activated Partial Thromboplastin Time (aPTT) prolongation with or without bleeding, acquired haemophilia should be considered. Patients with a confirmed diagnosis of acquired haemophilia should be managed and treated by specialists and clopidogrel should be discontinued.

Cross-reactivity among thienopyridines

Patients should be evaluated for history of hypersensitivity to another thienopyridine (such as ticlopidine, prasugrel) since cross-reactivity among thienopyridines has been reported (see section 4.8). Thienopyridines may cause mild to severe allergic reactions such as rash, angioedema or haematological reactions such as thrombocytopenia and neutropenia. Patients who had developed a previous allergic reaction and/or haematological reaction to one thienopyridine may have an increased risk of developing the same or another reaction to another thienopyridine. Monitoring for cross-reactivity is advised.

4.5 Interaction with other medicines and other forms of interaction

Aspirin

A pharmacodynamic interaction between clopidogrel and aspirin is possible, leading to increased risk of bleeding. Therefore, concomitant use should be undertaken with caution (see

section 4.4). However, clopidogrel and aspirin have been administered together for up to one year (see section 4.4).

Injectable anticoagulants

A pharmacodynamic interaction between clopidogrel and heparin is possible, leading to increased risk of bleeding. Therefore, concomitant use should be undertaken with caution.

Glycoprotein IIb/IIIa inhibitors

As a pharmacological interaction between clopidogrel and glycoprotein IIb/IIIa inhibitors is possible, concomitant use should be undertaken with caution.

Thrombolytics

The safety of the concomitant administration of clopidogrel, fibrin or non-fibrin specific thrombolytic agents and heparins was assessed in patients with acute myocardial infarction. The incidence of clinically significant bleeding was similar to that observed when thrombolytic agents and heparin are co-administered with aspirin. However, the use of clopidogrel with other thrombolytic agents should be undertaken with caution.

Drugs associated with bleeding risk

There is an increased risk of bleeding due to the potential additive effect. The concomitant administration of drugs associated with bleeding risk should be undertaken with caution.

Oral anticoagulants

Due to the increased risk of bleeding, concomitant administration of warfarin and clopidogrel should be undertaken with caution.

Non-steroidal anti-inflammatory drugs (NSAIDs)

In a clinical study conducted in healthy volunteers, the concomitant administration of clopidogrel and naproxen increased occult gastrointestinal blood loss. Consequently, there is a potential increased risk of gastrointestinal bleeding and NSAIDs and clopidogrel should be co-administered with caution (see section 4.4).

Selective serotonin reuptake inhibitors (SSRIs)

Since SSRIs affect platelet activation and increase the risk of bleeding, the concomitant administration of SSRIs with clopidogrel should be undertaken with caution.

Drugs metabolised by cytochrome P450 2C9

At high concentrations *in vitro*, clopidogrel inhibits cytochrome P450 2C9. Accordingly, clopidogrel may interfere with the metabolism of **phenytoin**, **tamoxifen**, **tolbutamide**, **warfarin**, **fluvastatin**, and many **NSAIDs**, but there are no data with which to predict the magnitude of these interactions. Caution should be used when any of these drugs is co-administered with clopidogrel.

Other concomitant therapy

Clopidogrel is metabolised to its active metabolite in part by CYP2C19. Concomitant use of drugs that inhibit the activity of this enzyme results in reduced plasma concentrations of the active metabolite of clopidogrel and a reduction in platelet inhibition, the clinical relevance of this interaction is uncertain. Avoid concomitant use of strong or moderate CYP2C19 inhibitors,

CLOPIDOGREL

including omeprazole, esomeprazole, cimetidine, fluconazole, ketoconazole, voriconazole, etravirine, felbamate, fluoxetine, fluvoxamine, and ticlopidine (see sections 4.4, 5.1 and 5.2). If a proton pump inhibitor is to be used concomitantly with clopidogrel, consider using one with less CYP2C19 inhibitory activity, such as pantoprazole.

Studies of specific drug interactions yielded the following results:

Proton Pump Inhibitors (PPI): In a crossover clinical study, 72 healthy subjects were administered clopidogrel (300 mg loading dose followed by 75 mg/day) alone and with omeprazole (80 mg at the same time as clopidogrel) for 5 days. The exposure to the active metabolite of clopidogrel was decreased by 46% (Day 1) and 42% (Day 5) when clopidogrel and omeprazole were administered together. Mean inhibition of platelet aggregation (IPA) was diminished by 47% (24 hours) and 30% (Day 5) when clopidogrel and omeprazole were administered together.

In a second study 72 healthy subjects were given the same doses of clopidogrel and omeprazole but the drugs were administered 12 hours apart from the clopidogrel standard regimen; the results were similar indicating that administering clopidogrel and omeprazole at different times does not prevent their interaction, that is likely to be driven by the inhibitory effect of omeprazole on CYP2C19.

In a third interaction study with omeprazole 80 mg administered with a higher dose regimen of clopidogrel (600-mg loading dose followed by 150 mg/day), a degree of interaction was observed similar to that noted in the other omeprazole interaction studies. However, active metabolite formation and platelet aggregation were at the same level as clopidogrel administered alone at the standard dose regimen.

In a crossover clinical study, healthy subjects were administered clopidogrel (300-mg loading dose followed by 75 mg/day) alone and with pantoprazole (80 mg at the same time as clopidogrel) for 5 days. The exposure to the active metabolite of clopidogrel was decreased by 20% (Day 1) and 14% (Day 5) when clopidogrel and pantoprazole were administered together. Mean inhibition of platelet aggregation was diminished by 15% (24 hours) and 11% (Day 5) when clopidogrel and pantoprazole together. These results indicate that clopidogrel can be administered with pantoprazole.

A number of other clinical studies have been conducted with clopidogrel and other concomitant medications to investigate the potential for pharmacodynamic and pharmacokinetic interactions. No clinically significant pharmacodynamic interactions were observed when clopidogrel was co-administered with atenolol, nifedipine, or both atenolol and nifedipine. Furthermore, the pharmacodynamic activity of clopidogrel was not significantly influenced by the co-administration of phenobarbital or oestrogen.

Although the administration of clopidogrel 75 mg/day did not modify the pharmacokinetics of S-warfarin (a CYP2C9 substrate) or INR in patients receiving long-term warfarin therapy, coadministration of clopidogrel with warfarin increases the risk of bleeding because of independent effects on haemostasis. However, at high concentrations *in vitro*, clopidogrel inhibits CYP2C9. It is unlikely that clopidogrel interferes with the metabolism of drugs such as phenytoin and tolbutamide and the NSAIDs, which are metabolised by cytochrome P450 2C9.

CLOPIDOGREL

Data from the CAPRIE study indicate that phenytoin and tolbutamide can be safely coadministered with clopidogrel.

The pharmacokinetics of digoxin or theophylline were not modified by the co-administration of clopidogrel. Antacids did not modify the extent of clopidogrel absorption.

In addition to the above specific interaction studies, patients entered into clinical trials with clopidogrel (including CAPRIE, CURE, CLARITY and COMMIT) received a variety of concomitant medications including diuretics, beta-blocking agents, angiotensin converting enzyme inhibitors, calcium antagonists, cholesterol lowering agents, coronary vasodilators, anti-diabetic agents (including insulin), anti-epileptic agents, GPIIb/IIIa antagonists and hormone replacement therapy without evidence of clinically significant adverse interactions.

CYP2C8 substrate medicinal products

Clopidogrel has been shown to increase repaglinide exposure in healthy volunteers. In vitro studies have shown the increase in repaglinide exposure is due to inhibition of CYP2C8 by the glucuronide metabolite of clopidogrel. Due to the risk of increased plasma concentrations, concomitant administration of clopidogrel and drugs primarily cleared by CYP2C8 metabolism (e.g., repaglinide, paclitaxel, selexipag) should be undertaken with caution.

4.6 Fertility, pregnancy and lactation

Pregnancy (Category B1)

Clopidogrel and/or its metabolites are known to cross the placenta in pregnant rats and rabbits. However, teratology studies in rats and rabbits at doses up to 500 mg and 300 mg/kg/day PO, respectively, revealed no evidence of embryotoxicity or teratogenicity.

There are no adequate and well-controlled studies in pregnant women. Because animal reproduction studies are not always predictive of a human response, clopidogrel should not be used in women during pregnancy.

Lactation

Studies in rats have shown that clopidogrel and/or its metabolites are excreted in breast milk (see section 4.3).

Fertility

For preclinical safety data regarding fertility, see section 5.3.

4.7 Effects on ability to drive and use machines

No impairment of driving or psychometric performance was observed following clopidogrel administration.

4.8 Undesirable effects

Clinical studies experience

CLOPIDOGREL

Clopidogrel has been evaluated for safety in more than 42,000 patients, including over 9,000 patients treated for 1 year or more. The clinically relevant adverse events observed in CAPRIE, CURE, CLARITY and COMMIT are discussed below.

Clopidogrel was well tolerated compared to aspirin in a large controlled clinical trial (CAPRIE). The overall tolerability of clopidogrel in this study was similar to aspirin, regardless of age, gender and race. The clinically relevant adverse events observed in CAPRIE, CURE, CLARITY and COMMIT are discussed below.

Haemorrhagic disorders

In CAPRIE, the overall incidence of any bleeding in patients treated with either clopidogrel or aspirin was similar (9.3%). The incidence of severe bleeds was 1.4% in the clopidogrel group and 1.6% in the aspirin group.

Gastrointestinal haemorrhage was significantly less frequent with clopidogrel (1.99%) compared to aspirin (2.66%). The incidence of intracranial haemorrhage was 0.35% for clopidogrel compared to 0.49% for aspirin.

The overall incidence of other bleeding disorders was higher in the clopidogrel group compared to aspirin. However, the incidence of severe events was similar in both treatment groups. The most frequent events reported were purpura/bruising and epistaxis. Other less frequently reported events were haematoma, haematuria and eye bleeding (mainly conjunctival).

In CURE, the administration of clopidogrel plus aspirin as compared to placebo plus aspirin, was not associated with an increase in life-threatening or fatal bleeds (event rates 2.2% versus 1.8% and 0.2% versus 0.2%, respectively). The incidence of intra-cranial bleeding was 0.1% in both groups.

There was a significant difference between the two treatment groups for other types of bleeding: non life-threatening major bleeds (1.6% clopidogrel plus aspirin versus 1.0% placebo plus aspirin), primarily gastrointestinal and at puncture sites, and minor bleeds (5.1% clopidogrel plus aspirin versus 2.4% placebo plus aspirin). The major bleeding event rate for clopidogrel plus aspirin was dose-dependent on aspirin (100 mg: 2.6%; 100-200 mg: 3.5%; 200mg: 4.9%) as was the major bleeding event rate for placebo plus aspirin (<100 mg: 2.0%; 100-200 mg: 2.3%; <200 mg: 4.0%).

There was no excess in major bleeds within 7 days after coronary bypass graft surgery in patients who stopped therapy more than 5 days prior to surgery (4.4% clopidogrel plus aspirin versus 5.3% placebo plus aspirin). In patients who remained on therapy within 5 days of bypass graft surgery, the event rate was 9.6% for clopidogrel plus aspirin, and 6.3% for placebo plus aspirin.

In CLARITY the incidence of major bleeding (defined as intracranial bleeding or bleeding associated with a fall in haemoglobin > 5 g/dL) was similar between groups (1.3% versus 1.1% in the clopidogrel + aspirin and the placebo + aspirin groups, respectively). This was consistent across subgroups of patients defined by baseline characteristics and type of fibrinolytics of heparin therapy. The incidence of fatal bleeding (0.8% versus 0.6% in the clopidogrel + aspirin

CLOPIDOGREL

and in the placebo + aspirin groups, respectively) and intracranial haemorrhage (0.5% versus 0.7%, respectively) was low and similar in both groups.

The overall rate of non-cerebral major bleeding or cerebral bleeding in COMMIT was low and similar in both groups, as show in the table below.

Type of bleeding	Clopidogrel + aspirin (n= 22,961)	Placebo + aspirin (n=22,891)	p-value
Major* non-cerebral or cerebralbleeding	134 (0.6%)	125 (0.5%)	0.59
Major non-cerebral	82 (0.4%)	73 (0.3%)	0.48
Fatal	36 (0.2%)	37 (0.2%)	0.90
Haemorrhagic stroke	55 (0.2%)	56 (0.2%)	0.91
Fatal	39 (0.2%)	41 (0.2%)	0.81
Other non-cerebral bleeding (non-major)	831 (3.6%)	721 (3.1%)	0.005
Any non-cerebral bleeding	896 (3.9%)	777 (3.4%)	0.004

Number of patients with bleeding events in COMMIT

* Major bleeds are cerebral bleeds or non-cerebral bleeds, thought to have caused death or that required transfusion.

Haematological disorders

In CAPRIE, patients were intensively monitored for thrombocytopenia and neutropenia.

Clopidogrel was not associated with an increase in the incidence of thrombocytopenia compared to aspirin. Very rare cases of platelet count less than or equal to 30×10^9 /L have been reported.

Aplastic anaemia has occurred whilst on clopidogrel treatment.

Severe neutropenia (< 0.45×10^9 /L) was observed in four patients (0.04%) who received clopidogrel and in two patients who received aspirin. Two of the 9,599 patients who received clopidogrel and none of the patients who received aspirin had a neutrophil count of zero. One of the clopidogrel treated patients was receiving cytostatic chemotherapy, and another recovered and returned to the trial after only temporarily interrupting treatment with clopidogrel.

In CURE and CLARITY, the numbers of patients with thrombocytopenia or neutropenia were similar in both groups.

Although the risk of myelotoxicity with clopidogrel appears to be quite low, this possibility should be considered when a patient receiving clopidogrel demonstrates fever or other signs of infection.

Gastrointestinal

In CAPRIE, overall the incidence of gastrointestinal events (e.g. abdominal pain, dyspepsia, gastritis and constipation) in patients receiving clopidogrel was significantly lower than in those receiving aspirin. The incidence of peptic, gastric or duodenal ulcers was 0.68% for clopidogrel and 1.15% for aspirin. Cases of diarrhoea were reported at a higher frequency in the clopidogrel group (4.46%) compared to the aspirin group (3.36%).

CLOPIDOGREL

In CURE, there was no significant difference in the incidence of non-haemorrhagic gastrointestinal effects in the clopidogrel or placebo groups.

In CLARITY, the incidence of gastrointestinal adverse events was 6.9% for clopidogrel treated patients compared to 7.2% in placebo treated patients.

In COMMIT, two patients reported gastrointestinal adverse events in the clopidogrel treated group compared to one in the placebo treated group.

Rash

In CAPRIE, there were significantly more patients with rash in the clopidogrel group (4.2%) compared to the aspirin group (3.5%).

In CURE, rash occurred in more patients in the clopidogrel group.

In CLARITY, 0.7% of patients in the clopidogrel group reported a rash, compared to 0.5% in the placebo group.

Treatment discontinuation

In the clopidogrel and aspirin treatment groups of the CAPRIE study, discontinuation due to adverse events occurred in approximately 13% of patients after 2 years of treatment. Adverse events occurring in \geq 2.5% of patients on clopidogrel in the CAPRIE controlled clinical trial are shown in the table below regardless of relationship to clopidogrel. The median duration of therapy was 20 months, with a maximum of 3 years.

In CURE, the overall incidence of discontinuation due to adverse events was greater in the clopidogrel group than in the placebo group [366 (5.8%) and 247 (3.9%) patients, respectively], with the main differences being in events in the platelet, bleeding and clotting disorders (1.1% versus 0.7%) and skin disorders (0.7% versus 0.3%). The increase in the rate of study drug discontinuation due to non-haemorrhagic adverse events was primarily due to the increase in rash seen in the clopidogrel group. There was no apparent difference between the two treatment groups in the rates of discontinuations due to other adverse events.

In CLARITY, the overall incidence of discontinuation due to adverse events was greater in the placebo group compared with the clopidogrel group (6.9% for clopidogrel treated patients compared to 8.6% for placebo treated patients).

In COMMIT, the overall incidence of discontinuation due to adverse events was similar in each treatment group (2.4% for clopidogrel treated patients compared to 2.2% for placebo treated patients).

	<u> </u>	V			
Body system and	CAP	RIE	CURE		
event(s)	% Incidence (% o	discontinuation)	% Incidence (% discontinuation)		
	Clopidogrel n = Aspirin n =		Clopidogrel +	Placebo +	
	9599	9586	aspirin n = 6259	aspirin n= 6303	
Body as a whole - general disorders					
Chest pain	8.3 (0.2) 8.3 (0.3)		2.7 (0.02)	2.8 (0.0)	
Accidental/inflicted	7.9 (0.1) 7.3 (0.1)		1.1 (0.06)	1.2 (0.03)	
injury					
Influenza like symptoms	7.5 (< 0.1)	7.0 (< 0.1)	1.1 (0.0)	1.1 (0.0)	

Adverse events occurring in \geq 2.5% of patients receiving clopidogrel in CAPRIE and CURE

CLOPIDOGREL

multichem

	C 1 (0 1)	6.2.(0.1)	1 2 (0 02)	1 4 (0 0)
Pain	6.4 (0.1)	6.3 (0.1)	1.3 (0.02)	1.4 (0.0)
Fatigue	3.3 (0.1)	3.4 (0.1)	1.5* (0.02)	1.0 (0.0)
Cardiovascular disorders				
Hypertension	4.3 (< 0.1)	5.1* (< 0.1)	0.9 (0.0)	0.9 (0.0)
Central and peripheral ne				
Headache	7.6 (0.3)	7.2 (0.2)	3.1 (0.08)	3.2 (0.10)
Dizziness	6.2 (0.2)	6.7 (0.3)	2.4 (0.08)	2.0 (0.02)
Gastrointestinal				
Abdominal pain	5.6 (0.7)	7.1* (1.0)	2.3 (0.26)	2.8 (0.27)
Dyspepsia	5.2 (0.6)	6.1* (0.7)	2.0 (0.08)	1.9 (0.02)
Diarrhoea	4.5* (0.4)	3.4 (0.3)	2.1 (0.11)	2.2 (0.13)
Nausea	3.4 (0.5)	3.8 (0.4)	1.9 (0.18)	2.3 (0.08)
Metabolic and nutritional		I	1	
Hypercholesterolemia	4.0 (0)	4.4 (< 0.1)	0.1 (0.0)	0.2 (0.0)
Musculoskeletal system of	lisorders	-	•	
Arthralgia	6.3 (0.1)	6.2 (0.1)	0.9 (0.0)	0.9 (0.0)
Back pain	5.8 (0.1)	5.3 (< 0.1)	1.0 (0.03)	1.2 (0.0)
Myo-, endo-, pericardial a	and valve disorders			
Angina pectoris	10.1 (0.6)	10.7 (0.4)	0.1 (0.0)	0.1 (0.0)
Coronary artery	6.2 (0.3)	5.6 (0.3)	0.03 (0.0)	0.06 (0.0)
disorder				
Platelet, bleeding and clo	tting disorders			
Purpura	5.3* (0.3)	3.7 (0.1)	0.3 (0.0)	0.1 (0.0)
Epistaxis	2.9 (0.2)	2.5 (0.1)	0.2 (0.08)	0.1 (0.02)
Psychiatric disorders				
Depression	3.6 (0.1)	3.9 (0.2)	0.7 (0.02)	0.7 (0.0)
Resistance mechanism di	sorders			
Infection	4.7 (< 0.1)	4.2 (0.1)	1.3 (0.0)	1.2 (0.0)
Respiratory system disord	ders			
Upper respiratory tract infection	8.7 (< 0.1)	8.3 (< 0.1)	1.1 (0.0)	1.0 (0.0)
Dyspnoea	4.5 (0.1)	4.2. (0.1)	1.9 (0.0)	1.9 (0.02)
Rhinitis	4.2 (0.1)	4.2 (< 0.1)	0.2 (0.0)	0.1 (0.0)
Bronchitis	3.7 (0.1)	3.7 (0)	1.1 (0.0)	1.5 (0.0)
Coughing	3.1 (< 0.1)	2.7 (< 0.1)	1.3 (0.0)	1.2 (0.0)
Skin and appendage diso		2.7 (< 0.1)	1.5 (0.0)	1.2 (0.0)
Rash	4.2* (0.5)	3.5 (0.2)	1.3 (0.29)	1.1 (0.14)
Pruritus	3.3* (0.3)	1.6 (0.1)	0.5 (0.11)	0.5 (0.05)
Urinary system disorders Urinary tract infection	2 1 (0)	2 E (0 1)	1 E (0 0)	1 4 (0 0)
1	3.1 (0)	3.5 (0.1)	1.5 (0.0)	1.4 (0.0)
Vascular (extra-cardiac) d		2.9.(0.2)	0.1 (0.02)	0.1.(0.0)
Claudication,	3.8 (0.2)	3.8 (0.2)	0.1 (0.02)	0.1 (0.0)
intermittent	2 2 (0 2)	24(02)	0.4.(0.02)	
Peripheral ischaemia	3.2 (0.2)	3.4 (0.2)	0.4 (0,03)	0.3 (0.0)
Cerebrovascular	2.6 (0.3)	2.9 (0.3)	0.3 (0.03)	0.4 (0.03)
disorder				

* indicates statistical significance ($p \le 0.05$)

Incidence of discontinuation, regardless of relationship to therapy is shown in parentheses.

CLOPIDOGREL

multichem

Clinically relevant adverse reactions not listed above pooled from CAPRIE, CURE, CLARITY and COMMIT studies with an incidence of greater than or equal to 0.1% as well as all serious and relevant adverse reactions are listed below according to the World Health Organisation classification.

Their frequency is defined using the following conventions:Common:> 1/100 (1%) and < 1/10 (10%)Uncommon: $\geq 1/1,000 (0.1\%)$ and < 1/100 (1%)Rare: $\geq 1/10,000 (0.01\%)$ and < 1/1000 (0.1%)

Central and peripheral nervous system disorders

Uncommon: paraesthesia, headache, dizziness Rare: vertigo

Gastrointestinal system disorders

Common: dyspepsia, abdominal pain, diarrhoea Uncommon: flatulence, nausea, gastritis, constipation, vomiting, gastric, peptic or duodenal ulcer

Skin and appendages disorders

Uncommon: Rash, pruritis

Platelet, bleeding and clotting disorders

Uncommon: bleeding time increased, platelets decreased

White cell and reticulo-endothelial system disorders

Uncommon: leucopenia, neutrophils decreased and eosinophilia

Post-marketing experience

The following have been reported spontaneously from worldwide post-marketing experience.

The following COIMS frequency rating is used:

very common:	≥ 1/10 (≥ 10%)
common:	≥ 1/100 and < 1/10 (≥1% and < 10%)
uncommon:	≥1/1000 and < 1/100 (≥0.1% and <1%)
rare:	≥ 1/10,000 and < 1/1000 (≥ 0.01% and <0.1%)
very rare:	< 1/10,000 (< 0.01%)
Not known:	cannot be estimated from available data

Musculoskeletal and connective tissue disorders

Very rare: arthralgia, arthritis, myalgia

Immune system disorders

Very rare: anaphylactoid reactions, serum sickness

Uncommon: cross-reactive hypersensitivity among thienopyridine (such as ticlopidine, prasugrel) (see section 4.4)

Not known: Insulin autoimmune syndrome, which can lead to severe hypoglycaemia, particularly in patients with HLA DRA4 subtype (more frequent in the Japanese population)

Vascular disorders

Very rare: vasculitis, hypotension

Blood and lymphatic system disorders

Uncommon: eosinophilia, leucopenia, decreased neutrophils, decreased platelets, increased bleeding time

Very rare:

- serious cases of bleeding, mainly skin, musculoskeletal (haemarthrosis, haematoma), eye (conjunctival, ocular, retinal) and respiratory tract bleeding (haemoptysis, pulmonary haemorrhage), epistaxis, haematuria and haemorrhage of operative wound
- fatal haemorrhage, including intracranial, gastrointestinal and retroperitoneal haemorrhage
- cases of serious haemorrhage have been reported in patients taking clopidogrel concomitantly with aspirin or clopidogrel with aspirin and heparin (see section 4.5)
- thrombotic thrombocytopenic purpura (TTP)
- aplastic anaemia, neutropenia, pancytopenia, agranulocytosis, granulocytopenia, anaemia
- cases of acquired haemophilia A have been reported

Skin and subcutaneous tissue disorders

Very rare: maculopapular, erythematous or exfoliative rash, urticaria, pruritus, angioedema, bullous dermatitis (erythema multiforme, Stevens-Johnson syndrome, toxic epidermal necrolysis, acute generalised exanthematous pustulosis (AGEP)), drug-induced hypersensitivity syndrome, drug rash with eosinophilia and systemic symptoms (DRESS), eczema, lichen planus

Psychiatric disorders

Very rare: confusion, hallucinations

Nervous system disorders

Very rare: taste disturbances Not known: ageusia

Hepatobiliary disorders Very rare: hepatitis, acute liver failure

Gastrointestinal disorders Very rare: colitis (including ulcerative or lymphocytic colitis), pancreatitis, stomatitis

Respiratory, thoracic and mediastinal disorders

Very rare: bronchospasm, interstitial pneumonitis, eosinophilic pneumonia

Renal and urinary disorders Very rare: glomerulopathy

Investigations

Very rare: blood creatinine increase, abnormal liver function tests

CLOPIDOGREL

General disorders and administration site conditions

Very rare: fever, syncope

Reproductive system and breast disorders

Very rare: gynaecomastia

Cardiac disorders

Not known: kounis syndrome (vasospastic allergic angina/allergic myocardial infarction) in the context of a hypersensitivity reaction due to clopidogrel

Reporting of suspected adverse reactions

Reporting suspected adverse reactions after authorisation of the medicine is important. It allows continued monitoring of the benefit/risk balance of the medicine. Healthcare professionals are asked to report any suspected adverse reactions <u>https://nzphvc.otago.ac.nz/reporting/</u>

4.9 Overdose

In animals, clopidogrel at single oral doses greater than or equal to 1,500 mg/kg caused necrotic haemorrhagic gastritis, oesophagitis and enteritis in mice, rats and baboons. Necrotic tubulopathy and tubulointerstitial nephritis were also noted in mice.

Overdose following clopidogrel administration may lead to prolonged bleeding time and subsequent bleeding complications. Appropriate therapy should be considered if bleeding is observed. No antidote to the pharmacological activity of clopidogrel has been found. If prompt correction of prolonged bleeding time is required, platelet transfusion may reverse the effects of clopidogrel.

For advice on the management of overdose please contact the National Poisons Centre on 0800 POISON (0800 764766).

5. PHARMACOLOGICAL PROPERTIES

5.1 Pharmacodynamic properties

ATC code: B01AC04, antithrombotic agents, platelet aggregation inhibitors excluding heparin.

Clopidogrel is a specific and potent inhibitor of platelet aggregation. Platelets have an established role in the pathophysiology of atherosclerotic disease and thrombotic events. Long-term use of antiplatelet drugs has shown consistent benefit in the prevention of ischaemic stroke, myocardial infarction and vascular death in patients at increased risk of such outcomes, including those with established atherosclerosis or a history of atherothrombosis.

Mechanism of action

The active metabolite, a thiol derivative, is formed by oxidation of clopidogrel to 2oxoclopidogrel and subsequent hydrolysis. The active metabolite of clopidogrel selectively inhibits the binding of adenosine diphosphate (ADP) to its platelet receptor, and the subsequent ADP-mediated activation of the GPIIb/IIIa complex, thereby inhibiting platelet aggregation. Clopidogrel also inhibits platelet aggregation induced by other agonists by blocking the amplification of platelet activation by released ADP.

CLOPIDOGREL

Clopidogrel acts by irreversibly modifying the platelet ADP receptor. Consequently, platelets exposed to clopidogrel are affected for the remainder of their lifespan and recovery of normal platelet function occurs at a rate consistent with platelet turnover (approximately 7 days).

Statistically significant and dose-dependent inhibition of platelet aggregation was noted 2 hours after single oral doses of clopidogrel. Repeated doses of 75 mg per day produced substantial inhibition of ADP-induced platelet aggregation from the first day; this increased progressively and reached steady state between day 3 and day 7. At steady state, the average inhibition level observed with a dose of 75 mg per day was between 40% and 60%. Platelet aggregation and bleeding time gradually returned to baseline values, generally within 7 days after treatment was discontinued.

Clinical Trials

The safety and efficacy of clopidogrel in preventing vascular ischaemic events has been evaluated in four double-blind studies: the CAPRIE study, a comparison of clopidogrel to aspirin and the CURE, CLARITY and COMMIT studies, which compared clopidogrel in combination with aspirin, to placebo with aspirin.

Myocardial infarction or stroke, or established peripheral arterial disease

The CAPRIE study included 19,185 patients with established atherosclerosis or history of atherothrombosis as manifested by myocardial infarction, ischaemic stroke or peripheral arterial disease. Patients were randomised to clopidogrel 75 mg/day or aspirin 325 mg/day, and were followed for 1 to 3 years.

The trial's primary outcome was the time to first occurrence of new ischaemic stroke (fatal or not), new myocardial infarction (fatal or not), or other vascular death. Deaths not easily attributable to nonvascular causes were all classified as vascular.

	Clopidogrel	Aspirin
Patients	9599	9586
IS (fatal or not)	438 (4.56%)	461 (4.81%)
MI (fatal or not)	275 (2.86%)	333 (3.47%)
Other vascular death	226 (2.35%)	226 (2.36%)
Total	939 (9.78%)	1020 (10.64%)

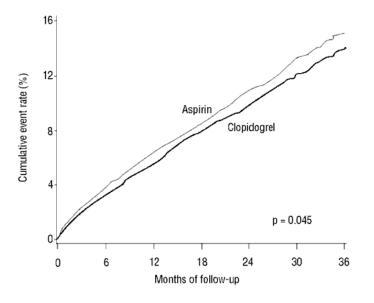
Outcome events of the primary analysis

As shown in the table above, clopidogrel was associated with a lower incidence of outcome events of every kind. The overall risk reduction (9.78% versus 10.64%) was 8.7%, p = 0.045. Similar results were obtained when all-cause mortality and all-cause strokes were counted instead of vascular mortality and ischaemic strokes (risk reduction 6.9%). In patients who survived an on-study stroke or myocardial infarction, the incidence of subsequent events was again lower in the clopidogrel group.

The curves showing the overall event rate are shown in the figure below. The event curves separated early and continued to diverge over the 3-year follow-up period.

multichem

Fatal or non-fatal vascular events



Acute coronary syndrome

The CURE study included 12,562 patients with acute coronary syndrome (unstable angina or non-ST elevation myocardial infarction), and presenting within 24 hours of onset of the most recent episode of chest pain or symptoms consistent with ischaemia. Patients were required to have either ECG changes compatible with new ischaemia or elevated cardiac enzymes or troponin I or T to at least twice the upper limit of normal. Patients were randomised to clopidogrel (300 mg loading dose followed by 75 mg/day, n = 6,244) or placebo (n = 6,287), both given in combination with aspirin (75-325 mg once daily) and other standard therapies [oral anticoagulants and long-term non-steroidal anti-inflammatory drugs (NSAIDs) were not permitted]. Patients were treated for up to one year.

The number of patients experiencing the primary endpoint [cardiovascular (CV) death, myocardial infarction (MI), or stroke] was 582 (9.3%) in the clopidogrel-treated group and 719 (11.4%) in the placebo-treated group, a 20% relative risk reduction (95% CI of 10% - 28%; p = 0.00009) for the clopidogrel-treated group. The benefits of clopidogrel were seen within a few hours and maintained throughout the course of the study (up to 12 months). The primary outcome was reduced to a similar extent within the first 30 days (relative risk reduction of 22%), from 30 days to one year (relative risk reduction of 19%), and for the entire one-year study (relative risk reduction of 20%).

The number of patients experiencing the co-primary endpoint (CV death, MI, stroke or refractory ischaemia) was 1,035 (16.5%) in the clopidogrel-treated group and 1,187 (18.8%) in the placebo-treated group, a 14% relative risk reduction (95% CI of 6% - 21%, p = 0.0005) for the clopidogrel-treated group, a benefit which was consistent for each component, indicating that clopidogrel reduced a range of atherothrombotic events.

In the course of the study, patients who underwent cardiac revascularisation (surgical or percutaneous coronary intervention with or without coronary stent implantation), received

CLOPIDOGREL

similar benefit from clopidogrel plus aspirin (including standard therapies) as those who did not have a cardiac revascularisation.

The results obtained in populations with different characteristics (e.g. unstable angina or non-ST elevation MI, low to high risk levels, diabetes, need for revascularisation, age, gender etc) were consistent with the results of the primary analysis. The benefits observed with clopidogrel were independent of other acute and long-term cardiovascular therapies (such as heparin/LMWH, GPIIb/IIIa antagonists, lipid lowering drugs, beta-blockers and ACE-inhibitors). The efficacy of clopidogrel was observed independently of the dose of aspirin (75-325 mg once daily).

In patients with ST-segment elevation acute myocardial infarction, safety and efficacy of clopidogrel have been evaluated in two randomised, placebo-controlled, double-blind studies, CLARITY and COMMIT.

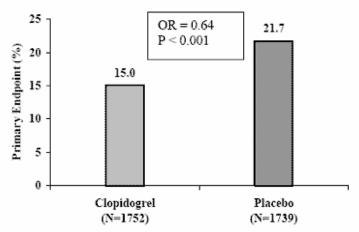
The randomised, double-blind, placebo-controlled CLARITY trial included 3,491 patients presenting within 12 hours of the onset of an ST elevation myocardial infarction and planned for thrombolytic therapy. Patients were randomised to receive either clopidogrel (300 mg loading dose, followed by 75 to 162 mg/day; n = 1,752) or placebo (n = 1,739), together with aspirin (150 to 325 mg loading dose followed by 75 to 162 mg/day), a fibrinolytic agent and, when appropriate, heparin for 48 hours. The patients were followed for 30 days.

The primary endpoint was the occurrence of the composite of an occluded infarct-related artery (defined as TIMI Flow Grade 0 or 1) on the pre-discharge angiogram, or death or recurrent myocardial infarction by the time of the start of coronary angiography. For patients who did not undergo angiography, the primary endpoint was death or recurrent myocardial infarction by day 8 or by hospital discharge, if prior to day 8.

The patient population was mostly Caucasian (89.5%), and included 19.7% women and 29.2% were 65 years or over. A total of 99.7% of patients received fibrinolytics (fibrin specific: 68.7%, non-fibrin specific: 31.1%), 89.5% heparin, 78.7% beta-blockers, 54.7% ACE inhibitors and 63% statins.

The number of patients who reached the primary endpoint was 262 (15.0%) in the clopidogreltreated group and 377 (21.7%) in the placebo group, representing an absolute reduction of 6.7% and a 36% reduction in the odds of the endpoint in favour of treatment with clopidogrel (95% CI: 0.53, 0.76; p<0.001), as shown in the figure below.

The benefit of clopidogrel on the primary endpoint was consistent across all pre-specified subgroups, including patients' age, gender, infarct location and type of fibrinolytic or heparin used.



Event Rates for the Primary Composite Endpoint in the CLARITY Study

The randomised, double-blind, placebo-controlled, 2x2 factorial design COMMIT trial included 45,852 patients presenting within 24 hours of the onset of the symptoms of suspected myocardial infarction with supporting ECG abnormalities (i.e. ST elevation, ST depression or left bundle-branch block). Patients were randomised to receive clopidogrel (75 mg/day) or placebo, in combination with aspirin (162 mg/day), for 28 days or until hospital discharge, whichever came first.

The co-primary endpoints were death from any cause and the first occurrence of re-infarction, stroke or death. The patient population included 27.8% women, 58.4% 60 years or over (26% 70 years or over) and 54.5% patients who received fibrinolytics.

As shown in the table and figures below, clopidogrel significantly reduced the relative risk of death from any cause by 7% (p = 0.029) and the relative risk of the combination of re-infarction, stroke or death by 9% (p = 0.002).

Event			Odds ratio	p-value
	n = 22,961	n = 22,891	(95% CI)	
Composite endpoint:				
Death, MI or stroke	2,121 (9.2%)	2,310 (10.1%)	0.91 (0.86, 0.97)	0.002
Death	1,726 (7.5%)	1,845 (8.1%)	0.93 (0.87, 0.99)	0.029
Non-fatal MI	270 (1.2%)	330 (1.4%)	0.81 (0.69, 0.95)	0.011
Non-fatal stroke	127 (0.6%)	142 (0.6%)	0.89 (0.70, 1.13)	0.33

Outcome events in the COMMIT analysis

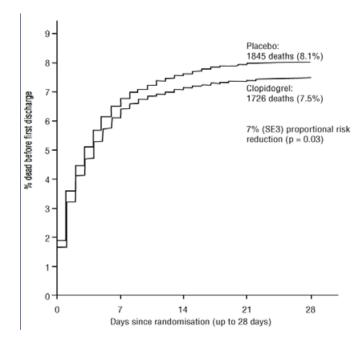
Note: 9 patients (2 clopidogrel and 7 placebo) suffered from both a non-fatal stroke and a non-fatal myocardial infarction (MI), hence the apparent disparity between composite endpoint and the sum of death, non-fatal MI and non-fatal stroke. Values for non-fatal MI and non-fatal stroke exclude patients who died of any cause.

B ased on odds of an occluded infarct-related artery (TFG 0/1), death or MI by angiography for clopidogrel versus placebo (OR: 0.64 [0.53 to 0.76]; $p \le 0.001$)

CLOPIDOGREL

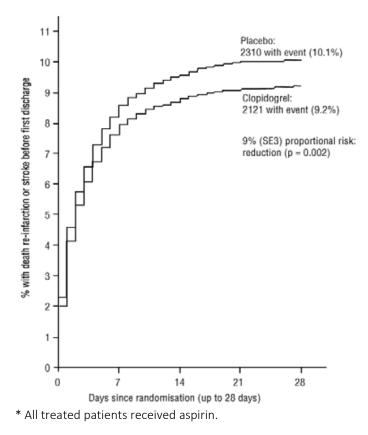
multichem

Cumulative event rates for death in the COMMIT study*



* All treated patients received aspirin.

Cumulative event rates for the combined endpoint Re-infarction, Stroke or Death in the COMMIT study *



CLOPIDOGREL

The benefit associated with clopidogrel on the combined endpoint was consistent across age, gender and with or without fibrinolytics, and was observed as early as 24 hours.

Pharmacogenetics

The influence of CYP2C19 genotype on clinical outcomes in patients treated with clopidogrel has not been evaluated in prospective, randomised, controlled trials. There have, however, been a number of retrospective analyses to evaluate this effect in patients treated with clopidogrel for whom there are genotyping results. Such studies have included CHARISMA (n=2428) and TRITON-TIMI 38 (n=1477), as well as a number of published cohort studies.

In TRITON-TIMI 38 and three of the cohort studies (Collet, Sibbing, Giusti) the combined group of patients with either intermediate or poor metaboliser status had a higher rate of cardiovascular events (death, myocardial infarction, and stroke) or stent thrombosis compared to extensive metabolisers.

In CHARISMA and one cohort study (Simon), an increased event rate was observed only in poor metabolisers when compared to extensive metabolisers.

In the study by Trenk et al. the *2 allele variant of CYP2C19 was associated with high platelet reactivity in patients on clopidogrel and this high platelet reactivity was in turn associated with increased risks of death and MI in the first year after elective stent replacement.

None of these analyses was adequately sized to detect differences in outcome in poor metabolisers.

5.2 Pharmacokinetic properties

Absorption

After single and repeated oral doses of 75 mg per day, clopidogrel is rapidly absorbed. Mean peak plasma levels of unchanged clopidogrel (approximately 2.2-2.5 ng/mL after a single 75 mg oral dose) occurred approximately 45 minutes after dosing. The increase in area under the curve (AUC) in the range of 75 to 300 mg is dose proportional, while the C_{max} increases by 3-fold for a 4-fold increase in dose. Absorption is at least 50%, based on urinary excretion of clopidogrel metabolites.

Metabolism

Clopidogrel is extensively metabolised by two main metabolic pathways: one mediated by esterases and leading to hydrolysis into an inactive carboxylic acid derivative (85% of circulating metabolites) and one mediated by multiple cytochrome P450 enzymes. Cytochromes first oxidize clopidogrel to a 2-oxo-clopidogrel intermediate metabolite. Subsequent metabolism of the 2-oxo-clopidogrel intermediate metabolite results in formation of the active metabolite, a thiol derivative of clopidogrel. The active metabolite is formed mostly by CYP2C19 with contributions from several other CYP enzymes, including, CYP3A4, CYP2B6 and CYP1A2. The active thiol metabolite binds rapidly and irreversibly to platelet receptors, thus inhibiting platelet aggregation for the lifespan of the platelet.

The C_{max} of the active metabolite is twice as high following a single 300 mg clopidogrel loading dose as it is after four days of 75 mg maintenance dose. C_{max} occurs approximately 30 to 60 minutes after dosing.

Distribution

Clopidogrel and the main circulating metabolite bind reversibly *in vitro* to human plasma proteins (98% and 94% respectively). The binding is non saturable *in vitro* over a wide concentration range.

Excretion

Following an oral dose of ¹⁴C-labelled clopidogrel in man, approximately 50% was excreted in the urine and approximately 46% in the faeces in the 120 hour interval after dosing. After a single, oral dose of 75 mg, clopidogrel has a half-life of approximately 6 hours. The half-life of the active metabolite is about 30 minutes.

Pharmacogenetics

CYP2C19 is involved in the formation of both the active metabolite and the 2-oxo-clopidogrel intermediate metabolite. Clopidogrel active metabolite pharmacokinetics and antiplatelet effects, as measured by *ex vivo* platelet aggregation assays, differ according to CYP2C19 genotype. Genetic variants of other CYP450 enzymes may also affect the formation of clopidogrel's active metabolite.

The CYP2C19*1 allele corresponds to fully functional metabolism while the CYP2C19*2 and *3 alleles are nonfunctional. CYP2C19*2 and *3 account for the majority of reduced function alleles in white (85%) and Asian (99%) poor metabolisers. Other alleles associated with absent or reduced metabolism are less frequent, and include, but are not limited to, CYP2C19*4, *5, *6, *7, and *8. A patient with poor metaboliser status will possess two loss-of-function alleles as defined above. Published frequencies for poor CYP2C19 metaboliser genotypes are approximately 2% for whites, 4% for blacks and 14% for Chinese and are listed in the table below. Tests are available to determine a patient's CYP2C19 genotype.

		Frequency (%)				
	White Black Chinese					
	(n=1356)	(n=966)	(n=573)			
Extensive metabolism: CYP2C19*1/*1	74	66	38			
Intermediate metabolism: CYP2C19*1/*2 or *1/*3	26	29	50			
Poor metabolism: CYP2C19*2/*2, *2/*3 or *3/*3	2	4	14			

CYP2C19 Phenotype and genotype frequency

A crossover study in 40 healthy subjects, 10 each in the four CYP2C19 metaboliser groups (ultrarapid, extensive, intermediate and poor), evaluated pharmacokinetic and antiplatelet responses using 300 mg followed by 75 mg/day and 600 mg followed by 150 mg/day, each for a total of 5 days (steady state). No substantial differences in active metabolite exposure and mean inhibition of platelet aggregation (IPA) were observed between ultrarapid, extensive and intermediate metabolisers. In poor metabolisers, active metabolite exposure was decreased by 63-71% compared to extensive metabolisers. After the 300 mg/75 mg dose regimen, antiplatelet responses were decreased in the poor metabolisers with mean IPA (5 μ M ADP) of 24% (24 hours) and 37% (Day 5) as compared to IPA of 39% (24 hours) and 58% (Day 5) in the extensive metabolisers. When poor metabolisers received the 600 mg/150 mg regimen, active metabolite exposure

CLOPIDOGREL

was greater than with the 300 mg/75 mg regimen. In addition, IPA was 32% (24 hours) and 61% (Day 5), which were greater than in poor metabolisers receiving the 300 mg/75 mg regimen, and were similar to the other CYP2C19 metaboliser groups receiving the 300 mg/75 mg regimen. An appropriate dose regimen for this patient population has not been established in clinical outcome trials (see section 4.2).

	DOSE	ULTRARAPID	EXTENSIVE	INTERMEDIATE	POOR
		(N=10)	(N=10)	(N=10)	(N=10)
AUC _{last} (ng.h/mL)	300 mg (Day 1)	33 (11)	39 (24)	31 (14)	14 (6)
	600 mg (Day 1)	56 (22)	70 (46)	56 (27)	23 (7)
	75 mg (Day 5)	11 (5)	12 (6)	9.9 (4)	3.2 (1)
	150 mg (Day 5)	18 (8)	19 (8)	16 (7)	7 (2)
IPA (%)a*	300 mg (24 h)	40 (21)	39 (28)	37 (21)	24 (26)
	600 mg (24 h)	51 (28)	49 (23)	56 (22)	32 (25)
	75 mg (Day 5)	56 (13)	58 (19)	60 (18)	37 (23)
	150 mg (Day 5)	68 (18)	73 (9)	74 (14)	61 (14)

Active Metabolite Pharmacokinetics and Antiplatelet Responses by CYP2C19 Metaboliser Status

Values are mean (SD)

a * Inhibition of platelet aggregation with 5µM ADP; larger value indicates greater platelet inhibition

The influence of CYP2C19 genotype on clinical outcomes in patients treated with clopidogrel has not been evaluated in prospective, randomised, controlled trials. There have, however, been a number of retrospective analyses to evaluate this effect in patients treated with clopidogrel for whom there are genotyping results. Such studies have included CHARISMA (n=2428) and TRITON-TIMI 38 (n=1477), as well as a number of published cohort studies.

Special populations

The pharmacokinetics of the active metabolite of clopidogrel is not known in these special populations.

Geriatric patients

Plasma concentrations of the main circulating metabolite are significantly higher in the elderly (≥75 years) compared to young healthy volunteers but these higher plasma levels were not associated with differences in platelet aggregation and bleeding time. No dosage adjustment is needed for the elderly.

Renally impaired patients

After repeated doses of 75 mg clopidogrel per day, plasma levels of the main circulating metabolite were lower in patients with severe renal impairment (creatinine clearance 5 to 15 mL/minute) compared to subjects with moderate renal impairment (creatinine clearance 30 to 60 mL/minute) or healthy subjects. Although inhibition of ADP-induced platelet aggregation was lower (25%) than that observed in healthy volunteers, the prolongation of bleeding time was similar in healthy volunteers receiving 75 mg of clopidogrel per day. No dosage adjustment is needed in renally impaired patients. However, experience with clopidogrel is limited in patients with severe renal impairment. Therefore, clopidogrel should be used with caution in this population.

Gender

No significant difference was observed in the plasma levels of the main circulating metabolite between males and females. In a small study comparing men and women, less inhibition of ADP-induced platelet aggregation was observed in women, but there was no difference in prolongation of bleeding time. In the large, controlled clinical study (Clopidogrel vs Aspirin in Patients at Risk of Ischemic Events; CAPRIE), the incidence of clinical outcome events, other adverse clinical events, and abnormal clinical laboratory parameters was similar in men and women.

Ethnicity

The prevalence of CYP2C19 alleles that result in intermediate and poor CYP2C19 metabolism differs according to race/ethnicity (see sections 5.1 and 5.2). From literature, limited data in Asian populations are available to assess the clinical implication of genotyping of this CYP on clinical outcome events.

5.3 Preclinical safety data

Carcinogenicity, mutagenicity, impairment of fertility

There was no evidence of carcinogenic effects when clopidogrel was given in the diet for 78 weeks to mice and 104 weeks to rats at doses up to 77 mg/kg per day (representing an exposure \approx 18 times the anticipated patient exposure, based on plasma AUC for the main circulating metabolite in elderly subjects).

Clopidogrel was not genotoxic in four *in vitro* tests (Ames test, DNA-repair test in rat hepatocytes, gene mutation assay in Chinese hamster fibroblasts and metaphase chromosome analysis of human lymphocytes) and in one *in vivo* test (micronucleus test by the oral route in mice).

Clopidogrel was found to have no effect on the fertility of male and female rats at oral doses up to 400 mg/kg per day and was not teratogenic in rats (up to 500 mg/kg per day) and rabbits (up to 300 mg/kg per day).

Note, additional preclinical data is mentioned throughout the data sheet, see sections 4.6 and 4.9.

6. PHARMACEUTICAL PARTICULARS

6.1 List of excipients

- Citric acid monohydrate
- Crospovidone
- Hyprolose
- Macrogol 6000
- Mannitol
- Microcrystalline cellulose
- Opadry pink 32K14834
- Lactose

CLOPIDOGREL

- Purified talc
- Stearic acid

6.2 Incompatibilities

Not applicable.

6.3 Shelf life

3 years

6.4 Special precautions for storage

Store at or below 25°C

6.5 Nature and contents of container

Blister pack containing 28, 30, 84 or 90 tablets in an outer cardboard carton.

Not all pack sizes may be marketed.

6.6 Special precautions for disposal

Any unused medicine or waste material should be disposed of in accordance with local requirements.

7. MEDICINE SCHEDULE

Prescription medicine.

8. SPONSOR

Multichem NZ Limited Private Bag 93527 Takapuna AUCKLAND 0740 Telephone: (09) 488 0330

9. DATE OF FIRST APPROVAL

10 October 2013

10. DATE OF REVISION OF THE TEXT

20 November 2024

CLOPIDOGREL

multichem

SUMMARY TABLE OF CHANGES

Section	Changes								
-	Product nan	Product name updated to Clopidogrel							
4.8	1 0		suspected n.my.site.com/			changed	reporting	URL	to: