NEW ZEALAND DATA SHEET

1. PRODUCT NAME

Pulmozyme (dornase alfa)1.0 mg/mL inhalation solution

2. QUALITATIVE AND QUANTITATIVE COMPOSITION

Each ampoule contains 2,500U (2.5mg) of dornase alfa per 2.5 mL corresponding to 1mg/mL. The solution does not contain a preservative.

For the full list of excipients, see section 6.1 List of excipients.

3. PHARMACEUTICAL FORM

Solution for inhalation in a single use ampoule.

Clear, colourless to slightly yellowish solution with a nominal pH of 6.3.

4. CLINICAL PARTICULARS

4.1 THERAPEUTIC INDICATIONS

Management of cystic fibrosis (CF) patients with a forced vital capacity (FVC) of greater than 40% of predicted to improve pulmonary function.

4.2 DOSE AND METHOD OF ADMINISTRATION

Dosage

The recommended dose is 2.5 mg dornase alfa by inhalation once daily. Inhale the contents of one ampoule (2.5 mL of solution) undiluted using a recommended nebuliser system (see section 6.6 Special precautions for disposal and other handling).

Some patients over the age of 21 years may benefit from twice daily dosage.

Most patients gain optimal benefit from regular daily use of Pulmozyme. In studies in which Pulmozyme was given in an intermittent regimen, improvement in pulmonary function was lost on cessation of therapy. Patients should therefore be advised to take their medication every day without a break.

Patients should continue their regular medical care, including their standard regimen of chest physiotherapy.

Administration can be safely continued in patients who experience exacerbation of respiratory tract infection.

Special dosage instructions

None

Method of Administration

See section 6.5 for information on special equipment for use.

4.3 CONTRAINDICATIONS

Pulmozyme should not be administered to patients with known hypersensitivity to the active ingredient or its excipients.

4.4 SPECIAL WARNINGS AND PRECAUTIONS FOR USE

General

In order to improve traceability of biological medicinal products, the trade name of the administered product should be clearly recorded in the patient medical record. Substitution of Pulmozyme by any other biological similar medicinal product requires the consent of the prescribing physician.

Drug abuse and dependence

No effects are known.

Paediatric use

There is limited experience in the use of Pulmozyme in patients under the age of 5 years (see section 6.6 Special precautions for disposal and other handling).

Other

Safety and efficacy have not yet been demonstrated in patients with forced vital capacity less than 40% of predicted.

4.5 INTERACTIONS WITH OTHER MEDICINES AND OTHER FORMS OF INTERACTIONS

Pulmozyme can be effectively and safely used in conjunction with standard cystic fibrosis (CF) therapies such as antibiotics, bronchodilators, pancreatic enzymes, vitamins, inhaled and systemic corticosteroids and analgesics.

4.6 FERTILITY, PREGNANCY AND LACTATION

Pregnancy

Pregnancy Category: B1

The safety of dornase alfa has not been established in pregnant women. Animal studies do not indicate direct or indirect harmful effects with respect to pregnancy, or embryofoetal development (see section 5.3 Preclinical safety data). Caution should be exercised when prescribing dornase alfa to pregnant women.

Breast-feeding

When dornase alfa is administered to humans according to the dosage recommendation, there is minimal systemic absorption; therefore, no measurable concentrations of dornase alfa would be expected in human milk. Nevertheless, caution should be exercised when dornase alfa is administered to a breast-feeding woman (see section 5.2 Pharmacokinetic properties and 5.3 Preclinical safety data)

Fertility

Studies of dornase alfa in rats show no evidence of impaired fertility.

4.7 EFFECTS ON ABILITY TO DRIVE AND USE MACHINES

No effects on the patient's ability to drive and use machines have been reported.

4.8 UNDESIRABLE EFFECTS

Clinical trials

Adverse reactions attributed to Pulmozyme are rare (< 1/1,000). In most cases, the adverse reactions are mild and transient in nature and do not require alterations in Pulmozyme dosing.

Eye disorders:	Conjunctivitis
Respiratory, Thoracic and Mediastinal disorders:	Dysphonia, dyspnoea, pharyngitis, laryngitis, rhinitis (all non-infectious)
Investigations:	Pulmonary function tests decreased
Gastrointestinal disorders:	Dyspepsia
Skin and appendages disorders:	Rash, urticaria
General disorders:	Chest pain (pleuritic / non-cardiac), pyrexia

Patients who experience adverse events common to cystic fibrosis can, in general, safely continue administration of Pulmozyme as evidenced by the high percentage of patients completing clinical trials with Pulmozyme.

In clinical trials, few patients experienced adverse events resulting in permanent discontinuation from dornase alfa, and the discontinuation rate was observed to be similar between placebo (2%) and dornase alfa (3%).

Upon initiation of dornase alfa therapy, as with any aerosol, pulmonary function may decline and expectoration of sputum may increase.

Less than 5% of patients treated with dornase alfa have developed antibodies to dornase alfa and none of these patients have developed IgE antibodies to dornase alfa. Improvement in pulmonary function tests has still occurred even after the development of antibodies to dornase alfa.

The safety of 2 weeks' daily inhalation of Pulmozyme was compared in 65 patients aged 3 months to <5 years and 33 patients aged 5 to 10 years (see section 5.2 Pharmacokinetic properties). The number of patients reporting cough as an adverse event was higher in the younger than the older age group (29/65, 45% compared to 10/33, 30%), as was the number reporting moderate to severe cough (24/65, 37% as compared to 6/33, 18%). Other adverse events tended to be of mild to moderate severity. The number of patients reporting rhinitis was also higher in the younger age group (23/65, 35% compared to 9/33, 27%), as was the number reporting rash (4/65, 6% as compared to 0/33). The nature of adverse events was similar to that seen in the larger trials of Pulmozyme.

Post-marketing

Post marketing spontaneous reports and prospectively collected safety data from observational studies confirm the safety profile to be as described in clinical trials.

Reporting of suspected adverse reactions

Reporting suspected adverse reactions after authorisation of the medicine is important. It allows continued monitoring of the benefit/risk balance of the medicine. Healthcare professionals are asked to report any suspected adverse reactions <u>https://nzphvc.otago.ac.nz/reporting/</u>

4.9 OVERDOSE

The effect of Pulmozyme overdosage has not been established. Cystic fibrosis patients have inhaled up to 20 mg Pulmozyme twice daily (16 times the recommended daily dose) for up to 6 days and 10 mg twice daily (8 times the recommended dose) intermittently (2 weeks on / 2 weeks off Pulmozyme) for 168 days. Six adult non-cystic fibrosis patients received a single intravenous dose of 125 mcg/kg of Pulmozyme, followed 7 days later by 125 mcg/kg subcutaneously for two consecutive 5-day periods, without either neutralising antibodies to DNase or any change in serum antibodies against double-stranded DNA being detected. All of these doses were well tolerated.

Systemic toxicity of Pulmozyme has not been observed and is not expected due to the poor absorption and short serum half-life of dornase alfa. Systemic treatment of overdose is therefore unlikely to be necessary (see section 5.2 Pharmacokinetic properties).

For advice on the management of overdose please contact the National Poisons Centre on 0800 POISON (0800 764766).

5. PHARMACOLOGICAL PROPERTIES

5.1 PHARMACODYNAMIC PROPERTIES

Pharmacotherapeutic group: respiratory system (mucolytics). ATC Code: R05CB13.

Mechanism of action

Recombinant human DNase is a genetically engineered version of a naturally occurring human enzyme which cleaves extracellular DNA.

Retention of viscous purulent secretions in the airways contributes both to reduced pulmonary function and to exacerbations of infection. Purulent secretions contain very high concentrations of extracellular DNA, a viscous polyanion released by degenerating leukocytes, which accumulate in response to infection. In vitro, dornase alfa hydrolyses DNA in sputum and greatly reduces the viscoelasticity of cystic fibrosis sputum.

Clinical trials

Pulmozyme has been evaluated in cystic fibrosis patients of various ages and with differing severities of lung disease. Most studies were double-blind and placebo-controlled, and all patients received concomitant therapies as deemed necessary by their physician.

Patients over 5 years of age with FVC over 40% predicted

Pulmozyme 2.5 mg once or twice daily, administered via a Hudson T Up-draft II nebuliser with a Pulmo-Aide compressor, decreased the incidence of first respiratory tract exacerbation (infection requiring parenteral antibiotics) and improved mean FEV₁ compared to placebo, regardless of age or baseline FVC.

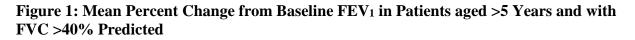
Pulmozyme reduced the relative risk of respiratory tract exacerbation by 27% and 29% at the once and twice daily doses, respectively (see Table 1). Sub-analysis of the data suggests that the effects of Pulmozyme on respiratory tract exacerbations in older patients (>21 years) may be smaller than in younger patients, and that twice daily dosing may be required in the older patients. Patients with baseline FVC >85% may also benefit from twice daily dosing (see Table 1). The reduced risk of respiratory exacerbation observed in patients treated with Pulmozyme persisted throughout the 6-month study period and did not correlate with improvement in FEV₁ during the initial two weeks of therapy.

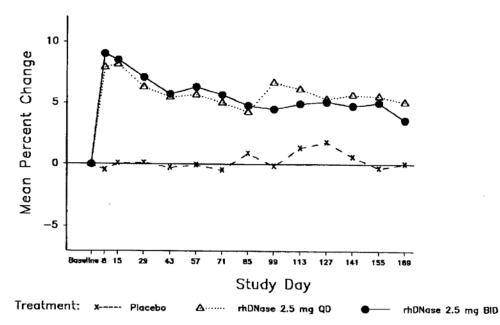
	Placebo n=325	2.5 mg OD n=322	2.5 mg BD n=321
Percent of Patients Infected	43%	34%	33%
Relative Risk (vs placebo)		0.73	0.71
p-value (vs placebo)		0.015	0.007
Subanaun hu Aga and Bagaling EVC	Placebo	2.5 mg OD	2.5 mg BD
Subgroup by Age and Baseline FVC	<i>(n)</i>	<i>(n)</i>	(n)
Age			
5-20 years	42% (201)	25% (199)	28% (184)
21 years and older	44% (124)	48% (123)	39% (137)
Baseline FVC			
40-85%, Predicted	54% (194)	41% (201)	44% (203)
>85%, Predicted	27% (131)	21% (121)	14% (118)

 Table 1: Incidence of Occurrence of First Respiratory Tract Infection Requiring

 Parenteral Antibiotics in a Controlled Trial

Within 8 days of the start of Pulmozyme, mean FEV_1 increased from baseline by 7.9% and 9.0% in those treated once and twice daily, respectively. The overall mean FEV_1 observed during 6 months' therapy increased 5.8% and 5.6% from baseline at the once and twice daily dose levels. Placebo recipients did not show significant mean changes in pulmonary function testing (see Figure 1).



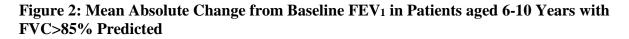


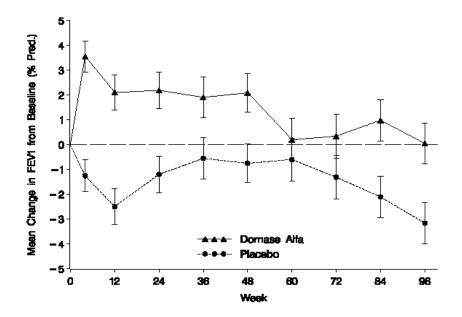
Pulmozyme also improved quality of life as assessed by change in cystic fibrosis-related symptom score, days in hospital, dyspnoea score (once daily), change in well-being score (once daily) and days at home due to illness (once daily).

Patients aged 6-10 years with FVC over 85% predicted

After 2 years of treatment with Pulmozyme 2.5 mg once daily, administered via a Durable SideStream nebuliser with a PortaNeb compressor, the treatment benefit observed for FEV₁

in patients treated with Pulmozyme compared with placebo was 3.2 ± 1.2 % predicted (p=0.006). An increase in FEV₁ was observed up to 48 weeks of treatment; at 2 years, patients treated with Pulmozyme maintained FEV₁ at their baseline value, while patients in the control group experienced a mean decrease from baseline (see Figure 2).





In this population, a larger benefit in FEF₂₅₋₇₅ (7.9 ± 2.3 , p=0.008) was reported in patients treated with Pulmozyme versus placebo, while the difference in FVC values (0.7 ± 1.0 , p=0.51) was not significant.

The risk of respiratory tract exacerbations was reduced by 34% in patients treated with Pulmozyme (p=0.048). Sub-analysis did not detect any correlation between this response and change in FEV₁ at 4 weeks.

Patients with FVC less than 40% predicted

A double-blind placebo-controlled trial showed that 12 weeks' treatment with Pulmozyme 2.5 mg once daily significantly improved FEV₁ and FVC in this patient population. Relative increases from baseline FEV₁ and FVC were 9.4% and 12.4% in the Pulmozyme group versus 2.1% and 7.3% in the placebo group, respectively (p<0.01). A second study found no difference between treatments during a 14-day double-blind, placebo-controlled trial but found continued improvements in FEV₁ and FVC over a 6-month open extension period when all patients received Pulmozyme 2.5 mg twice daily.

No change was detected in risk of pulmonary exacerbations in this population, and the power of the 12-week double-blind study to detect any difference in this parameter was retrospectively estimated at only 40%.

Patients aged under 5 years

Pharmacokinetic data indicate that administration of 2.5 mg Pulmozyme via the Pari Baby reusable nebuliser with the Proneb (= PariBoy) compressor delivers similar concentrations of DNase to the lungs of patients younger than 5 years old as the Pari LC Plus nebuliser with the same compressor does to the lungs of older children who have been shown to respond to Pulmozyme (see section 5.2 Pharmacokinetic properties).

Safety in this population is addressed in section 4.8 Undesirable Effects.

Paediatric population

Clinical efficacy studies have not been performed in patients younger than 5 years.

5.2 PHARMACOKINETIC PROPERTIES

Absorption

Inhalation studies conducted in rats and non-human primates show a low percentage of dornase alfa systemic absorption (<15% for rats and <2% for monkeys). Consistent with the results of these animal studies, dornase alfa administered to patients as an inhaled aerosol shows low systemic exposure.

Absorption of dornase alfa from the gastrointestinal tract following oral administration to rats is negligible.

DNase is normally present in human serum. Inhalation of up to 40 mg of dornase alfa for up to 6 days did not result in a significant elevation of serum DNase concentration above normal endogenous levels. No increase in serum DNase concentration greater than 10 ng/mL was observed. Following administration of 2.5 mg of dornase alfa twice daily for 24 weeks, mean serum DNase concentrations were no different from the mean pretreatment baseline value of 3.5 ± 0.1 ng/mL; suggesting low systemic absorption or accumulation.

Distribution

Studies in rats and monkeys have shown that, following intravenous administration, dornase alfa was cleared rapidly from the serum. The initial volume of distribution was similar to serum volume in these studies.

Inhalation of 2.5 mg dornase alfa results in a mean sputum concentration of dornase alfa of approximately 3 mcg/mL within 15 minutes in cystic fibrosis patients. Concentrations of dornase alfa in sputum rapidly decline following inhalation.

Biotransformation

Dornase alfa is expected to be metabolised by proteases present in biological fluids.

Elimination

Human intravenous studies suggest an elimination half-life from serum of 3-4 hours. Studies in rats and monkeys have also shown that, following intravenous administration, DNase is cleared rapidly from the serum.

Studies in rats indicate that, following aerosol administration, the disappearance half-life of dornase alfa from the lungs is 11 hours. In humans, sputum DNase levels declined below half of those detected immediately post-administration within 2 hours but effects on sputum rheology persisted beyond 12 hours.

Pharmacokinetics in special populations

Pulmozyme has been evaluated in an open-label 2-week study in cystic fibrosis patients 3 months to 9 years of age. Pulmozyme, 2.5 mg by inhalation, was administered daily to 98 patients aged 3 months to <10 years (65 aged 3 months to <5 years, 33 aged 5 to <10 years), and bronchoalveolar lavage (BAL) fluid was obtained within 90 minutes of the first dose. The Pari Baby reusable nebuliser (which uses a facemask instead of a mouthpiece) was utilised in patients unable to demonstrate the ability to inhale or exhale orally throughout the entire treatment period (54/65, 83% of the younger and 2/33, 6% of the older patients). BAL DNase concentrations were detectable in all patients but showed a broad range, from 0.007 to 1.8 mcg/mL. Over an average of 14 days of exposure, serum DNase concentrations (mean \pm s.d.) increased by 1.1 \pm 1.6 ng/mL for the 3 months to <5-year age group and by 0.8 \pm 1.2 ng/mL for the 5 to <10-year age group. The relationship between BAL or serum DNase concentration and adverse experiences or clinical outcomes is unknown.

No pharmacokinetic data are available in very young or geriatric animals.

5.3 PRECLINICAL SAFETY DATA

Carcinogenicity

Groups of 60 rats per sex received dornase alfa at 51, 101 or 246 mcg/kg/day to the lower respiratory tract (LRT) for up to two years. Two control groups of the same size received air and vehicle, respectively. Dornase alfa was well tolerated, and there were no unusual tumour types or increased incidence of tumours attributable to test article oncogenicity in the respiratory tract or other organs or tissues in the rat.

Mutagenicity

No evidence of genotoxic potential was found in the Ames Test, the mouse lymphoma test, a chromosomal aberration test in cultured human peripheral blood lymphocytes and in the mouse micronucleus test.

Teratogenicity

Studies of dornase alfa in rabbits and rodents show no evidence of teratogenicity.

Other

In a study performed in lactating cynomolgus monkeys, receiving high doses of dornase alfa by the intravenous route (100 mcg/kg bolus followed by 80 mcg/kg/hour for six hours), low concentrations (< 0.1% of the concentrations seen in serum), were detectable in the maternal milk.

A four-week inhalation toxicity study in juvenile rats commenced dosing 22 days after parturition at doses to the LRT of 0, 51, 102 and 260 mcg/kg/day. Dornase alfa was well tolerated, and no lesions were found in the respiratory tract.

6. PHARMACEUTICAL PARTICULARS

6.1 LIST OF EXCIPIENTS Calcium chloride dehydrate Sodium chloride

6.2 INCOMPATIBILITIES

Pulmozyme is an unbuffered aqueous solution and should not be diluted or mixed with other medicines or solutions in the nebuliser bowl. Mixing of this solution could lead to adverse structural and/or functional changes in Pulmozyme or the admixed compound.

6.3 SHELF LIFE

36 months.

6.4 SPECIAL PRECAUTIONS FOR STORAGE

Pulmozyme should be stored at 2–8°C. Refrigerate, do not freeze.

The ampoules should be stored in the foil pouch in the outer carton and protected from strong light. Avoid exposure to excessive heat.

A single brief exposure to elevated temperatures (less than or equal to 24 hours at up to 30°C) does not affect product stability.

Pulmozyme should not be used after the expiry date shown on the pack.

6.5 NATURE AND CONTENTS OF CONTAINER AND SPECIAL EQUIPMENT FOR USE

Pulmozyme 1.0 mg/mL solution is supplied in a single-use, low-density polyethylene plastic ampoule in packs consisting of a carton with a foil pouch containing 6 x 2.5 mL unit-dose ampoules.

The volume in each ampoule is 2.6 ± 0.1 mL. Each ampoule will deliver 2.5 mL of Pulmozyme to the nebuliser chamber.

Patients should be instructed on proper use, maintenance and care of the nebuliser and compressor used to deliver Pulmozyme. Only nebulisers and compressors trialled for administration with Pulmozyme should be used (see Pulmozyme Consumer Medicine Information for a list of recommended nebulisers and compressors).

Ultrasonic nebulisers may be unsuitable for delivery of Pulmozyme because they may inactivate Pulmozyme or have unacceptable aerosol delivery characteristics. In children under the age of 5 years, it is recommended that Pulmozyme be administered with a tight fitting mask. This was the method used for most patients in this age group, in the clinical study which demonstrated adequate lung deposition.

Pulmozyme should not be mixed with other medicines or solutions in the nebuliser (see Incompatibilities below). The complete contents of a single ampoule should be placed in the bowl of a nebuliser/compressor system.

6.6 SPECIAL PRECAUTIONS FOR DISPOSAL

The release of medicines into the environment should be minimised. Medicines should not be disposed of via wastewater and disposal through household waste should be avoided. Unused or expired medicine should be returned to a pharmacy for disposal.

7. MEDICINE SCHEDULE

Prescription medicine

8. SPONSOR

Roche Products (New Zealand) Limited PO Box 109113 Newmarket Auckland 1149 NEW ZEALAND Medical enquiries: 0800 276 243

9. DATE OF FIRST APPROVAL

29 May 1997

10. DATE OF REVISION OF THE TEXT

7 March 2019

Summary of Changes Table

Section Changed	Summary of new information	
All sections	New Data Sheet format with mandatory text, updated cross references	
8	New contact number for medical enquiries	